City of Ashland BN2019-2021Budget Community Development

Community Development

ASHLAND

- Long Range/Advanced Planning
- Current Planning
- Housing
- Code Compliance
- Building Safety




Community Development - Overview



Community Development consists of two divisions – Planning and Building.

The Department has 15 employees in its 2 divisions.

- ▶ Planning Division 11
 - Includes: Long-range & current planning, housing and code compliance
- Building Safety Division 4



Community Development - Overview

Commission Staffing > Pliebuilde Commission > Pliebuilde Commission Staffing > Pliebuilde Commission Staffing > Pliebuilde Commission > Pliebuilde Commission > Plieb Commission



Community Development Financials



Summary of Department expenses for FY2017/2018

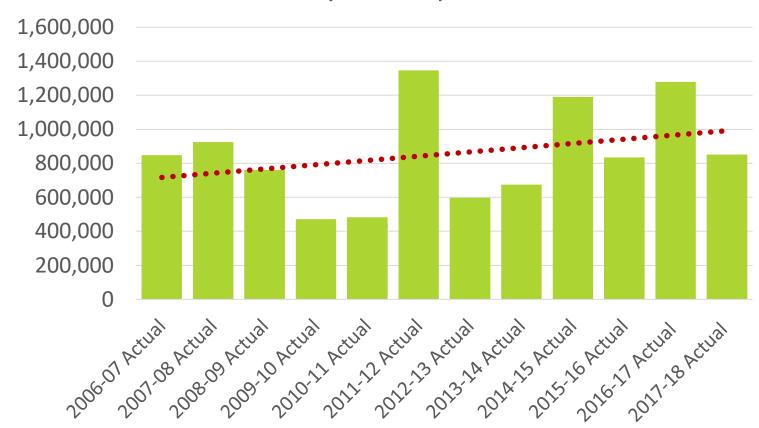
- \$926,689 in Salaries/\$571,765 in Benefits
- \$903,403 in "Material and Services"
 - \$516,613 Internal Charges & Fees (57%)*
 - *To Central Service Fee, Facility Use Fee, Insurance, Equipment Replacement
 - \$202,790 for Contractual Services
 - Building Plans and Inspection Services Cost(\$150,000)
 - \$134,000 Social Service Grants
 - \$50,000 Remaining M&S (supplies & rental charges, training, etc.)

Community Development Financials



The Department's revenues are:

Community Development Revenue



Accomplishments



Operations and Customer Service

- New Permit ProcessingSystem Rollout
 - Better Communication between City Departments
 - Certainty for Customers



Accomplishments





Key Legislation

- Wild Fire Safety Overlay and Code Changes
- Transit Triangle Overlay Incentives for Multi-Family Housing
- Cottage HousingOrdinance
- Comprehensive PlanUpdate Housing Chapter

Accomplishments

ASHLAND

Affordable Housing – Incentives

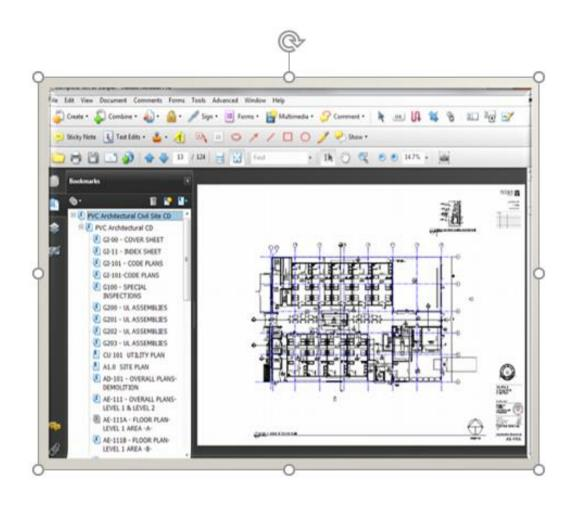
- ▶ Grants
 - Community Development Block Grant (CDBG)
 - Social Services
 - Affordable Housing Fund
- Other Incentives
 - Reduced Impact Fees for Smaller Housing Units
 - Expedited Permitting for ADU's



Columbia Care Project

Goals





Operations and Customer Service – Phase II

- Customer Self-Service Tools
- Digital Plan Submittal and Review

Goals



Achieve Greater Cost Recovery

Building Permit Fee Study



Goals



Support Local Business Expansion and Housing Development

- Croman Mill District Plan Update
- ► Transit Triangle Incentives for Mixed-Use Building Projects



Future Challenges



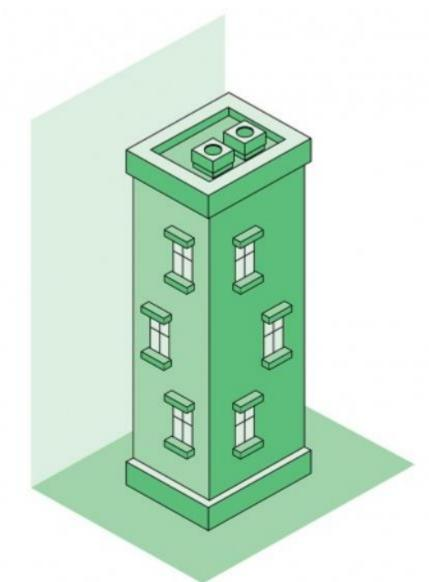
Emergency Preparedness & Climate Change

- ► Role of Land Use and Building Policies
 - Flooding and Extreme Precipitation, Wild Fires, Earthquakes



Future Challenges





Technology Driven Changes

- Driverless/Autonomous Vehicles
 - Community Character –
 Antenna Structures
 - Influence on City Design
- Building Technology
 - Fire Resistant Materials
 - Net Zero Construction

Future Challenges



Addressing Ashland's Housing Needs

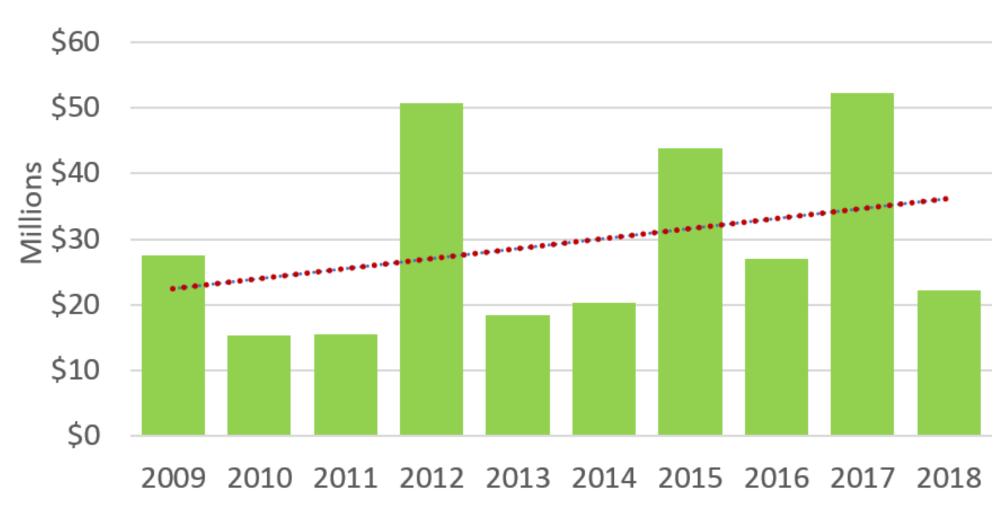
► State Legislation - Mandates





Annual Construction Valuation

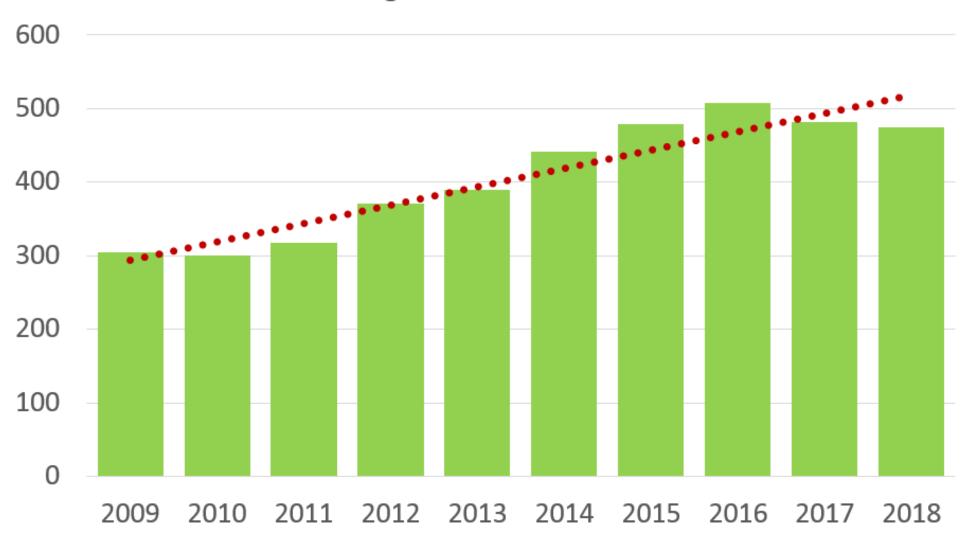






Annual Zoning and Land Use Permits

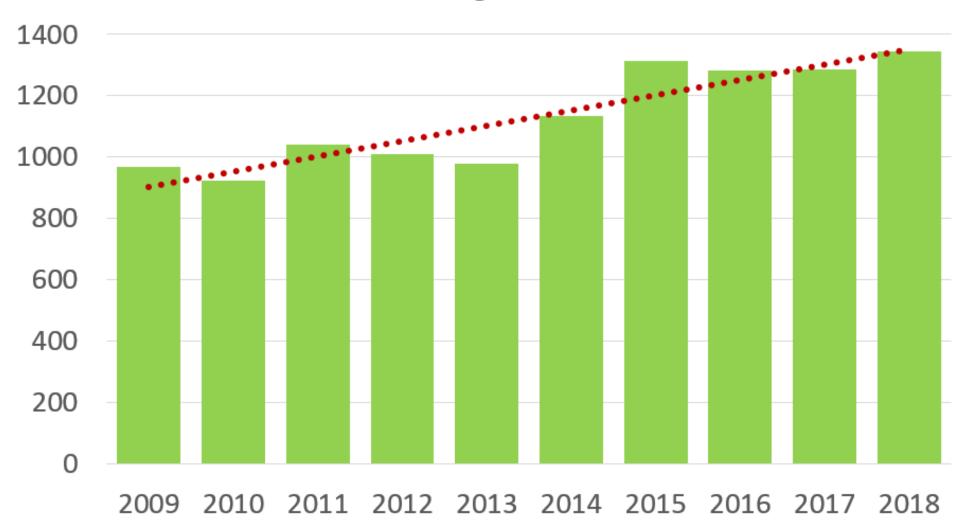
Zoning and Land Use Permits





► Annual Building Permits

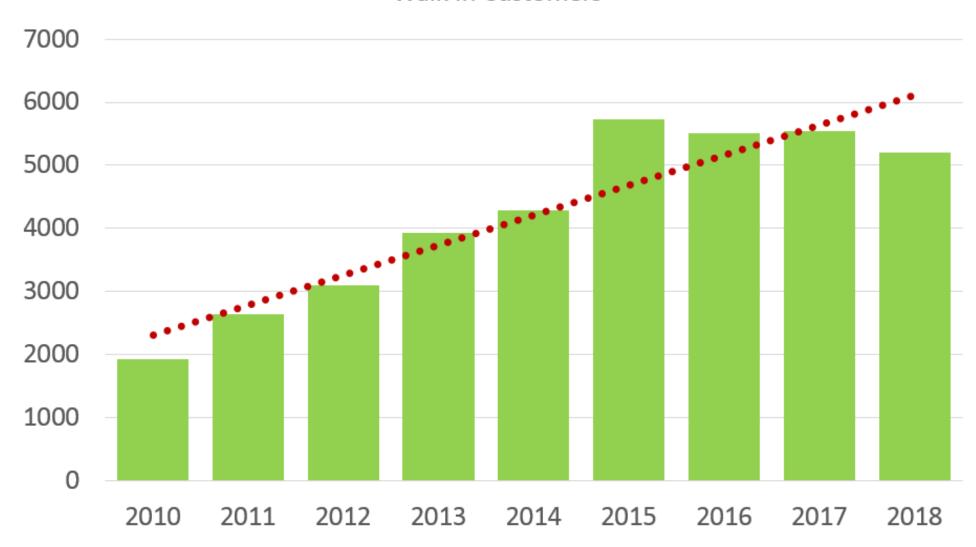






Annual Walk In Customer Counts

Walk In Customers







CDBG's expenses for FY17/18 were:

- \$30,691 in Salary/Benefits
 - Administration 20% of Annual Award
- \$83,290 in Material and Services
 - Annual Grant Awards





Awarded in FY 2018 and 2019



- Homeless Youth Case Management: Maslow Project
- Housing Assistance (rent, security deposits): St. Vincent De Paul
- Renovation of Low income housing:
 Star Thistle Apartments
- ► Fall Prevention program: Ashland Fire and Rescue
- Audible crossing signals for visually impaired pedestrians: Ashland Public Works

City of Ashland BN2019-2021Budget Community Development